Milestone 2 Art and Design Knowledge Organiser PAINTING

Develop Ideas

- Develop ideas from starting points throughout the curriculum.
- Collect information, sketches and resources.





Master Techniques Painting



• Use a number of brush techniques using thick and thin brushes to produce shapes, textures, patterns and lines.



Mix colours effectively.
Use watercolour paint to produce washes for backgrounds then add detail.

• Experiment with creating mood with colour.

Take Inspiration From The Greats

• Comment on artworks using visual language.

Content: What is the subject matter of the painting?

Form: What are the visual elements, colour, shape and pattern?

Process: look at the techniques that made the painting.

Mood: Investigate the mood, atmosphere and feelings evoked by the work.

European Artists—Impressionists

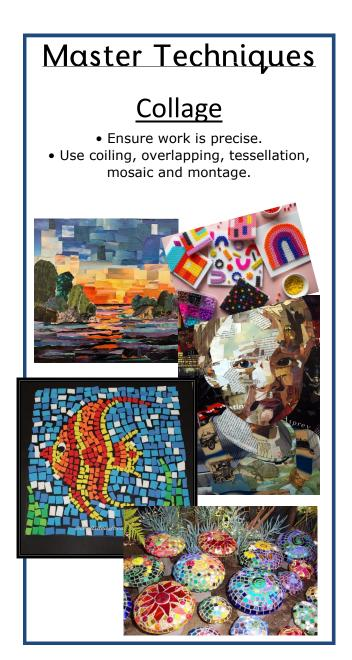


Milestone 2 Art and Design Knowledge Organiser COLLAGE


Develop Ideas

- Select and arrange materials for a striking effect.
 - Preparing the paper
 - Colour and shapes used





Take Inspiration From The Greats



pasted onto board or paper

Milestone 2 Art and Design Knowledge Organiser SCULPTURE

Develop Ideas

• Create and combine shapes to create recognisable forms (e.g. shapes made from nets or solid materials).








Milestone 2 Art and Design Knowledge Organiser DRAWING

Develop Ideas

Use different hardnesses of pencils to show line, tone and texture.

• Annotate sketches to explain and elaborate ideas.

• Sketch lightly (no need to use a rubber to correct mistakes).





Master Techniques

Drawing, Shadow, 3d

• Use shading to show light and shadow.

• Use hatching and cross hatching to show tone and texture.





Milestone 2 Art and Design Knowledge Organiser PRINTING

Develop Ideas

- Use layers of two or more colours.
- Replicate patterns observed in natural or built environments.



<u>Master Techniques</u>

<u>Printing</u>

- Make printing blocks (e.g. from coiled string glued to a block).
- Make precise repeating patterns.





Milestone 2 Art and Design Knowledge Organiser TEXTILES

Develop Ideas

- Colour fabric.
- Shape and stitch materials.



Master Techniques

<u>Textiles</u>

• Use basic cross stitch and back stitch.

- Create weavings
- Quilt, pad and gather fabric.







Milestone 2 Art and Design Knowledge Organiser DIGITAL ART

